LED Remote RGBW 4 zone - Q4

2293600

General		
Product Type	Wireless	
Length (mm)	162	
Width (mm)	42	
Height (mm)	15	
Housing Color	White	
Housing Material	Plastic	
Weight (g)	85	
Electronics		
Power Supply	N/A	
Lighting		
Color Range	RGBW	
Control		
Output Signal	2.4 GHz	
Control	Radio Frequency	
Remote Distance	20m	
Functions	programmable	
Environmental		
Operating Temperature	-20 ~ +55 °C	
Ingress Protection	IP20	

2x AAA (Alkaline)

Battery

(€ IP20

Disclaimer

Due to the technical evolution and improvement of our products, the data provided in this document may be updated on a regular basis, and as such, confirmation of this information is strongly recommended prior to the order process. OneEightyOne is not responsible for any discrepancies in this document following changes in our products. We reserve the right to make technical changes to our products and to change information, at its sole discretion, without notice.

18.

OneEightyOne Valschermkade 27 - 28 | 1059CD | Amsterdam +31 20 8200170 | info@oneeightyone.com | www.oneeightyone.com

oneeighty

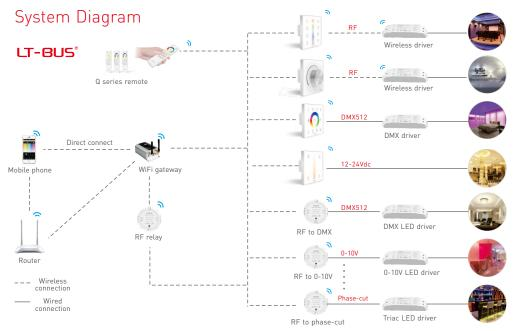
one.com

LTECH



Q Series Remote

Manual www.ltech-led.com For: Q2/Q4/Q5



Product Introduction

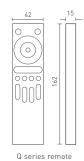
 ${\tt Q}$ series remote control is a 4 zones control in color circle dimming and slider touch dimming. Color and brightness is displayed by color indicators. Connect to any wireless driver within effective distance and keep the effect in sync. Working with F4-5A, F4-DMX-5A, F5-DMX-4A and touch panel, etc.

Parameters

Remote Type: 4 zones control	Working Temp.:-20℃~55℃	
Power Supply: 7th battery × 2	Package:	L166×W47×H22(mm)
Wireless Type: RF 2.4GHz	Weight(G.W.):	85g

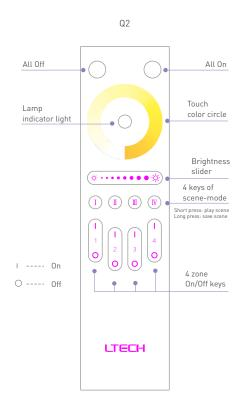
Q4

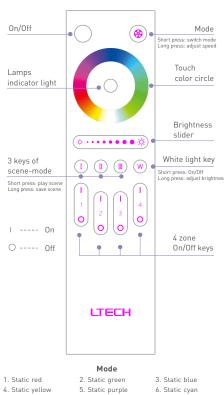
Dimensions Unit: mm

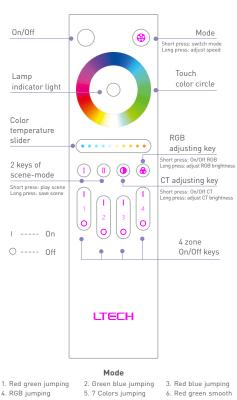




Key Functions







Q5

5. Static purple 8. RGB jumping 7. Static white 10. RGB color smooth 11. 7 colors smooth

6. Static cyan 9. 7 Colors jumping 12. Static black (only turn off RGB) 4. RGB jumping 7. Green blue smooth 10. 7 Colors smooth

5. 7 Colors jumping 8. Red blue smooth

6. Red green smooth 9. RGB smooth

Match Code and Clear Code

Q series remote match up with wireless driver:

Q2/Q4 works with F series wireless driver and EBOX wireless module. Q5 works with F5-DMX-4A wireless driver.

Method 1:

1. Power off the wireless driver, press and hold on the matching zone "ON" key.



2. Power on the wireless driver.



the lamps which connected with wireless driver flicker several times and then stop flicking, the buzzer long beep, match successfully.

Method 2

1. Short press "ID learning button" on wireless driver. the lamps flicker, please complete step 2 within 15s.



2. Long press the matching zone "ON" key on remote, the lamps stop flicking, match successfully.



- Q series remote match up with touch panel:
- Q2 works with touch panel: E2/EX2/EX6.
- Q4 works with touch panel: E3/E3S/E4/E4S/EX3/EX3S/EX4/EX4S EX7/EX7S/EX8/EX8S.
- Q5 works with touch panel: E5S.
- 1. Long press () on touch panel until indicator lights flicker.



 Short press the matching zone key "ON" or "OFF" on remote, the indicator lights of touch panel stop flicking, match successfully.



 $\pmb{\ast}$ Please match/clear code when \circlearrowright indicator light of panel is white.

Match code between remotes:

Assuming that B match up with A.

 Short press the top two keys of B remote simultaneously, the indicator light keeps on after release.

0000

В

0000

А

0000

 Then press any key on A remote in 5 seconds. When the indicator light of B turns off, match successfully.

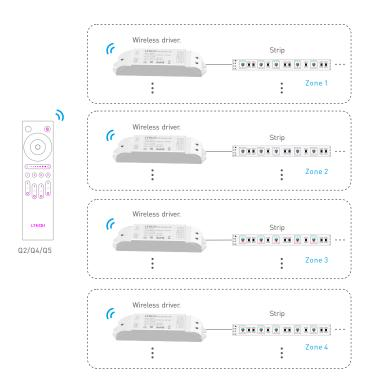
st Only the same model remote can match up with each other

Clear code

Press the top two keys on remote simultaneously for about 6 seconds, the indicator light flicker twice, deactivated the matching successfully.

Wiring Diagram

Remote works with wireless driver.



Remote works with touch panel.

