



POWERFUL PRODUCTS FOR CREATIVE LED LIGHTING





MADRIX Lighting Control

The MADRIX® Team. We are here to support you.

MADRIX $^{\circ}$ is all about powerful yet simple products for creative LED lighting. This includes compelling tools for lighting management, monitoring, and control. Our innovative features will bring you the best results.

Benefit from years of experience and industry knowledge. inoage® develops lighting software since 2005. Our dedicated team created the award-winning controller MADRIX® 5. We are located in the beautiful city of Dresden.

The MADRIX® Quality. Our commitment is your choice.

MADRIX® products are proudly designed, engineered, and made in Germany. We are creating high-quality products for you that are easy to use and extremely reliable. It means that you can drastically reduce on-site maintenance and support; and thus your time and costs.

For us, it is very important to offer you the complete package. This does not only include a product that works and fits your needs, but also extensive user manuals, tutorials and training, a worldwide distribution network for great sales and design services, and world-class technical support.



MADRIX 5 Software

The award-winning LED lighting controller for ultimate pixel mapping in 2D or 3D.



Ultimate Creativity

Bring your LED design to life with beautiful colors, stunning visuals, and spectacular effects. MADRIX® 5 adapts to your needs. Use it as LED lighting controller, VJ software, 2D pixel mapper, 3D voxel mapper, media server, or media creator. This software is very easy to use with a VJ-like operation, 2 decks and a crossfader, plus 3 real-time previews to show your effects in advance.

Audio-Reactive Visuals

MADRIX® 5 features a state-of-the-art audio analysis. It can process any live audio signal and create stunning real-time lighting visuals. These live effects will create a light show that runs in sync with your music. And thanks to the integrated effects generator, you can also create many lighting patterns without audio input. And you can always customize everything, such as speed, color, shape, direction, size, movement, position, brightness, and much more.

Ultimate Flexibility

From the smallest projects to the biggest ones – get the best out of your LEDs. MADRIX® 5 can produce a complete LED light show from a normal computer or laptop. Still, it can drive tens of thousands of LEDs without problems. This powerful software will not only allow you to control nearly any 2D LED display in every possible way, but real 3D LED applications as well. This makes it the ideal solution for your LED project.

Ultimate Control

MADRIX® 5 is the ultimate control software for LED lighting. All-new features such as the TRI effect category, audio playback for videos, the CSV fixture list import, a fresh user interface with two themes that is even easier to use, unprecedented performance and speed thanks to the powerful new 64-bit render engine, and many more allow you to produce amazing results right from the start. Cuttingedge technologies provide you with all the tools you need for modern LED control.



MADRIX 5 Software

Specifications

Demo Version	Download MADRIX® 5 from www.madrix.com
License Requirements	MADRIX® 5 licenses require a valid, metallic MADRIX® KEY.
Supported Operating Systems	Microsoft Windows 10 64 bit only
Interoperability, Remote Control, And Audio	Art-Net (I, II, 3, 4), ASIO, Blackmagic Design (DeckLink, Intensity, and more), CAST Software BlackTrax, CITP, DMX512, GamePort, MA-Net 1 / MA-Net 2, MADRIX® I/O, MADRIX® ORION, Media (Images, Pictures, Logos, Videos, Text, Live-Signal Capturing, Screen Capturing), MIDI, NewTek NDI (Send & Receive), Remote HTTP (Web Server), Spout (Send & Receive), Streaming ACN (sACN / E1.31), Time Code (Art-Net / MIDI / SMPTE / System Time), WDM
Industry Standards For Input	$MADRIX^{\circledast}$ 5 easily integrates with other lighting desks, consoles, controllers, and many other hardware or software tools:
DVI-Based	ColourSmart Link, Colorlight A8, Colorlight 5A, Colorlight T9, DVI (VGA, HDMI, and more), Eurolite T9
DMX-Based	Art-Net (I, II, 3, 4) (Unicast & Broadcast), DMX512, Philips Color Kinetics KiNET (V1 / V2), Philips Hue, SPI (Via MADRIX® NEBULA), Streaming ACN (sACN / E1.31) (Unicast & Multicast)
Industry Standards For Output	MADRIX® 5 excels in flexibility. You can directly connect to a wide range of LEDs and compatible first-party or third-party LED controllers:
User Interface Languages	Deutsch (German), English, Español (Spanish), Français (French), Italiano (Italian), 日本語 (Japanese), Português brasileiro (Brazilian Portuguese), русский (Russian), Türkçe (Turkish), 简体中文 (Simplified Chinese)

Even more options are available via converters or bridging tools for input as well as output.



MADRIX 5 Software

Enjoy state-of-the-art features for unique 2D and real 3D.



3D Voxel Mapping In X, Y, And Z


MADRIX® 5 provides a leading-edge feature set to fully control real 3D LED matrices. MADRIX® 5 supports volume rendering (voxel mapping). This approach is fundamentally different to the 3D projections or the physical layout of 2D surface areas that are widely known nowadays. It makes your installation state-of-the-art.

Combine 2D And 3D

Combine any 2D project with 3D elements in order to create even more spectacular attractions for your audience, customers, and clients. MADRIX® 5 is a powerful tool that will help you realize the projects you want to build. Mapping LEDs is fast, creative, and fun. MADRIX® 5 certainly takes your LED display to the next level.

2D Pixel Mapping

The MADRIX® 5 Software makes it possible to control numerous LED fixtures; also of different kinds. Position them according to your needs in nearly any form or shape. Map pixel by pixel and achieve pixel-perfect results, even with the lowest of pixel resolutions. The result are crisp and sharp visuals on your LEDs.





Different licenses are available for different needs and project sizes.

Different field and aramable for anticione fields and project class.

MADRIX J LICEUSE
DMX Channels
DMX Universes (Example)
RGB Voxels (Example)
DVI Voxels
Render Resolution (Example)
Upgradable
Validity

MADRIX® 5 License

start
1,024
2
341
4,096
64 x 64
~
Lifetime

entry
4,096
8
1,365
16,384
128 x 128
~
Lifetime

basic
16,384
32
5,461
262,144
512 x 512
~
Lifetime

professional
65,536
128
21,845
1,048,576
1,024 x 1,024
~
Lifetime

MADRIX® 5 License

DMX Channels
DMX Universes (Example)
RGB Voxels (Example)
DVI Voxels
Render Resolution (Example)
Upgradable
Validity

ultimate	
262,144	
512	
87,381	
2,097,152	
2,048 x 1,024	
~	
Lifetime	

maximum
1,048,576
2,048
349,525
2,097,152
2,048 x 1,024
_
Lifetime

MADRIX® 5 preprogrammer is a special license available for project preparation. It provides no output for MADRIX® 5, but removes major limitations of the demo mode.
_
Lifetime

preprogrammer

MADRIX® 5 License Upgrades

You can easily upgrade the license on your MADRIX® KEY to any higher license at any time in order to increase the available output. MADRIX® 5 License Upgrades can simply be processed online. Please contact your dealer for more information.

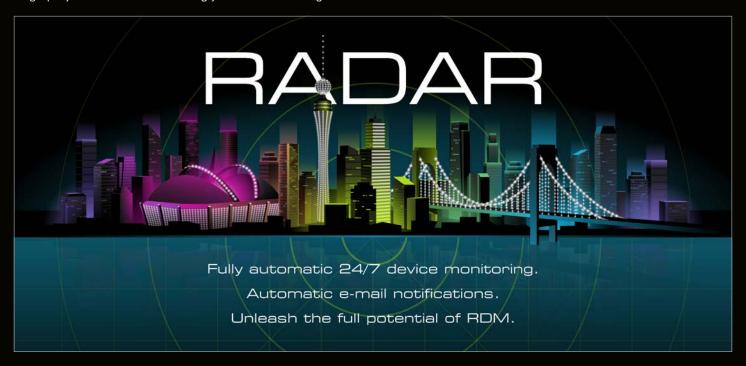


MADRIX RADAR



Management. Manage all of your devices the remote way. Manage them the smart way.

Everywhere, lighting designs beautifully light up the world all around us. And clients expect them to do so without failure, each and every day. Behind the scenes, the lighting industry faces the complex aspects of modern technologies. Increasingly large projects become increasingly difficult to manage and maintain.



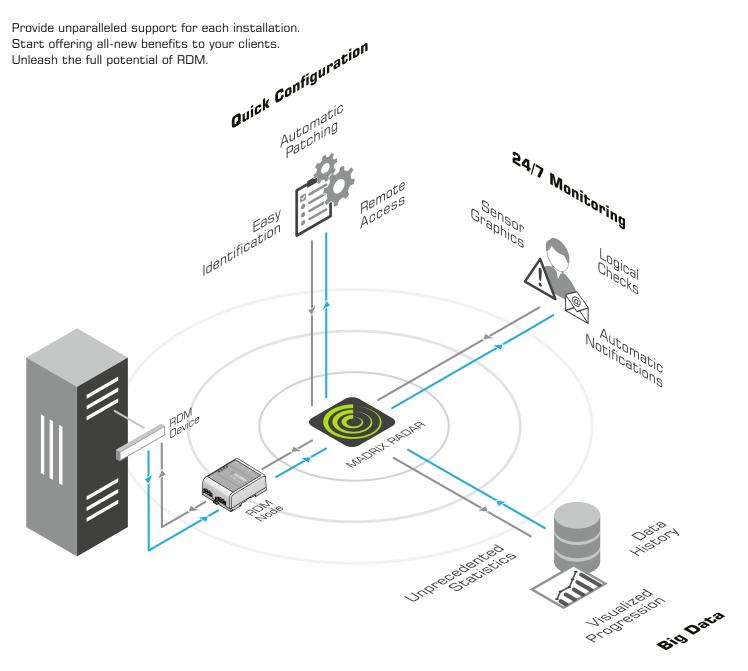
That is why today's DMX lighting fixtures are equipped with Remote Device Management. It is a two-way communication for receiving instructions as well as sending out feedback. When devices report back data, you gain access to a whole new level of available information, insights, and control. MADRIX® RADAR is the complete toolbox to make the most of this data; automatically and efficiently.

Supervise all of your lighting fixtures in a single software. Handle large amounts of RDM devices. It is a new kind of application that opens up entirely new possibilities for you and your clients. MADRIX® RADAR includes automatic fixture patching, fully automatic 24/7 device monitoring, automatic e-mail notifications, and much more.

Transform how you work with luminaires. Easily configure settings remotely. Let the software monitor devices automatically for you. Quickly see the results in graphical overviews at a single glance. That means that your setup and maintenance processes are much faster, much easier, and much more cost-efficient than ever before.

Build a database of past sensor data and see the progression of device parameters, such as temperature and operating hours. Exchange devices that are likely to fail soon, before they do. Make your maintenance costs much more predictable by planning them more effectively in advance.

Overview. Visualize how it works.



MADRIX RADAR

Configuration. Meet your favorite new addressing tool.

Convenient Remote Access

Easily set up your RDM devices remotely. This means you can perform any configuration conveniently from your computer; instead of requiring direct access to the devices themselves in the truss, in the ceiling, or on the facade.

Simplified Fixture Addressing

Avoid the complicated procedure to manually set up all of a project's lighting fixtures by hand before they can be mounted. Freely modify their settings, such as the important DMX start address, after any installation has taken place.

Incredibly Fast Workflows

Drastically reduce the time-consuming process of configuring a large number of devices. Use the built-in search function and change settings of a single device or select several entries to quickly make multiple changes at once.

Incredibly Powerful Automation

Let the software automatically patch all fixtures in a single DMX universe or across the entire range of addresses. Simply use drag and drop to put them in the correct order. Setting up DMX addresses has never been faster.

Useful Fixture Discovery

Use the built-in highlight mode to let a fixture flash with fullon white for quick identification of fixtures in your installation. See if a device correctly responds to DMX commands or if the lighting fixtures are addressed correctly in a row.

Full Support

MADRIX® RADAR supports all RDM parameters detailed in the official protocol specifications of ANSI E1.20 and ANSI E1.37-1 over Art-Net (including the ArtRdm package). All fixed parameters (PIDs for Set and Get) and manufacturer-specific parameters are included.



Monitoring. Fully automatic 24/7 device monitoring with automatic notifications.

Continuous Monitoring

Let the software monitor all of your devices 365 days a year, 7 days a week, 24 hours a day. It does so fully automatically without any required supervision. This simply wasn't possible before.

Making Sensor Data Understandable

MADRIX® RADAR checks the status of devices, such as voltage, temperature, status, power cycle, life cycle, and more. Graphical overviews allow you to quickly see if a sensor value is within its specified limits or out of its valid range.

Event Reports

In addition to merely requesting and receiving information, the software will apply its own logical routines in order to create events for you. By probing and validating incoming data, MADRIX® RADAR provides actionable reports for you.

Automatic Notifications

If MADRIX® RADAR detects any irregularities, you can receive automatic status updates within the software, run a PowerShell script, or let the system conveniently send you e-mails. In short, you are always up to date.



The MADRIX® System. Take advantage of high-quality software and high-quality hardware.

 $\mathsf{MADRIX}^{\circledast}$ RADAR is an independent software that allows you to choose compatible RDM nodes.

You gain the enormous advantage with MADRIX® RDM nodes of running a fully integrated system.

Our MADRIX® hardware processes RDM data packages in a way that does not result in interference with DMX data packages during full and live operation, which could lead to visual flickering or other signal interruptions. MADRIX® interfaces manage these data streams highly efficiently and intelligently.

License Model. Integrate flexibly into your projects.

	MADRIX® RDM Nodes	Third-Party RDM Nodes & MADRIX® RADAR License			
Software License	No additional software license is required.	Demo	MADRIX® RADAR fusion small	MADRIX® RADAR fusion medium	MADRIX® RADAR fusion large
RDM Devices/Sub-Devices	All connected devices are automatically unlocked for free.	2	32	256	2,048
Management	~	~	~	~	~
Configuration	~	~	*	~	~
Monitoring	~	~	*	~	~
			9	₹ ! ////	

MADRIX RADAR

Big Data. Access device data you never knew was obtainable.

Invaluable Data History

Leverage the valuable information that a device's data history can provide. See individual time series graphically over time. Access data records in order to see the progression, find trend lines, or spot probable issues.

Smart Data Management

Present comprehensive statistics to your clients based on the data that MADRIX® RADAR is collecting. Replace failing devices and avoid replacing the ones that need no immediate replacement.

Convenient Features

You can freely enable or disable if data points are recorded, for example during setup and construction times, or change the time intervals at which data is recorded.



License Model. Unlock the above features optionally and benefit even more.



MADRIX RADAR

Screenshots. Have a closer look.



User Interface Languages	English
Supported Operating Systems	Microsoft Windows 10 64 bit only
License Requirements	MADRIX® RADAR licenses require a valid, metallic MADRIX® KEY.
Demo Version	Download MADRIX® RADAR from www.madrix.com

Expand your knowledge.



MADRIX® Training includes hands-on seminars on site to learn directly from the makers of MADRIX®. Our MADRIX® training courses effectively and quickly teach you how the system works.

See all details: www.madrix.com
Book your seat: info@madrix.com

Choose between three different courses or attend all of them in one time block on three consecutive days. Each course is offered in English or German depending on the date and held at the MADRIX® Headquarters in Dresden, Germany.







1

MADRIX® 5 Software: Crash Course

Receive an extended overview over MADRIX® 5 in order to be able to create a basic LED show and operate the software comfortably within this scope.



MADRIX® 5 Software: Patching, Mapping, And Group Control

Learn all the details of working with fixture profiles, complex patches for different areas of application, fixture group control, and advanced mapping of effects.



MADRIX® 5 Software: Creating Advanced Effects

Create advanced effects with help of the easy-to-use, parametric settings for visuals, layers, and the unique $MADRIX^{\otimes}$ Effects, and much more.



Your key to the world of MADRIX®.







Flexible Usage

The MADRIX® KEY is a USB dongle that unlocks the features or output for the MADRIX® 5 Software or MADRIX® RADAR Software by holding the corresponding license. You can freely switch between different PCs as it is not bound to a specific system. It only needs to be activated online once.

What's In The Box

The beautiful, high-quality box includes 1x empty MADRIX® KEY, 1x USB flash drive incl. MADRIX® 5 Software and MADRIX® RADAR Software, 1x lanyard, and 1x quick start guide. All additional software tools and all user manuals are provided digitally.





MADRIX AURA



The advanced lighting-control recorder and stand-alone playback unit.





Stand-Alone Playback

Independently run the most sophisticated light shows from this energy-efficient playback unit via Art-Net or Streaming ACN. Easily control up to 2, 8, or 32 universes per device.

Central Hub

Simply connect compatible MADRIX® hardware interfaces or third-party nodes to provide the correct output for your lighting fixtures.

Master-Slave Synchronization & Scalability

Manage large projects simply by connecting several units. The entire group is automatically synchronized across all DMX universes for flawless and uninterrupted playback.

Live Control

Encased in a non-conductive design for DIN rails or wall mounting, 8 on-device buttons allow for quick playback and recording control. You can also directly adjust the overall speed and intensity.

Live Recording

Record any Art-Net or Streaming ACN network stream onto the inserted memory card. Unlike any other solution, recording a beautiful light show with MADRIX® 5 is as easy as pressing record and play.

Time-Controlled Shows

Run scenes automatically with the help of the internal clock as well as the available sunrise and sunset timers.

Web Configuration

Use the built-in web configuration page to access and change specific device settings, such as the important IP address, subnet mask, playlist settings, and much more.


Remote Control

Trigger MADRIX® AURA via HTTP commands and the built-in web server or use Art-Net/sACN. You can even add MADRIX® ORION for interactive installations.

MADRIX AURA

The MADRIX® AURA is the central stand-alone controller for simple recording and large-scale pixel mapping. It redefines what is possible in a compact control unit with exceptional performance.





Supply Of Power	DC 5 V – 24 V; connection via 2-pin, pluggable screw terminal or via 5 V USB
Power Consumption	$< 1.5~\mathrm{W}$ (300 mA) during normal operation (500 mA max. fused)
Network Protocols	Art-Net, Streaming ACN
Output	2x / 8x / 32x 512 DMX channels output over Ethernet network
Recording Input	2x / 8x / 32x 512 DMX channels input over Ethernet network
Remote-Control Input	8x 512 DMX channels received over Ethernet network
Ethernet	2x RJ45, Auto MDI-X, daisy-chain support, 10/100/1000 MBit/s
SD-Card Slot	Supports SD, SDHC, and SDXC cards
USB Port	USB 2.0, type B plug
Handling	8 control buttons, 5 status LEDs (+ 4 network status LEDs)
Dimensions	86 mm x 105 mm x 49 mm (L x W x H)
Weight	148 g 154 g incl. screw terminal, SD card, and wall mounts
Operating Temp.	-10 °C to 70 °C
Storage Temp.	-20 °C to 85 °C
Relative Humidity	5 % to 80 %, non-condensing (Operating / Storage)
Case	Non-conductive, V-O flammability rating (UL94 test method), designed for 35 mm DIN-rails or wall mounting
IP Rating	IP20
Certificates	CE, FCC, RoHS





MADRIX LUNA

The easy-to-use and reliable network node.





Art-Net / Streaming ACN / USB

Art-Net or Streaming ACN data is directly converted to DMX512. Optimize and decentralize cabling to cover any distance to the device using Ethernet network.

Any small or large project greatly benefits from dependable data distribution and efficient operation. Use any compatible software or hardware controller. In addition, simply connect to MADRIX® 5 over USB.

Easy Configuration

MADRIX® LUNA offers powerful features, especially in combination with MADRIX® 5. Take full advantage of pixel mapping and voxel mapping. The installation of the device is still quick and easy.

Quality Design

Devices are built $19" \times 10$ or $19" \times 20$. They feature a fanless, noiseless, low-energy design, a durable metal case, and NEUTRIK plugs. 2 premounted brackets make rack mounting possible. 5 indicators quickly show the status of a device.

4/8/16 DMX-OUT + 1 DMX-IN

4, 8, or 16 XLR ports (5-pin, female) distribute the equal number of DMX universes per unit. 1 XLR port (5-pin, male) can be used for DMX input. Simply use several units at the same time for larger projects.

3rd-Party Controllers

MADRIX® LUNA complies with the official protocol specifications and can be used as a regular node with your other consoles, controllers, or software solutions.

Sync Mode

MADRIX® 5 and MADRIX® hardware allow you to fully synchronize Art-Net data for all output ports and even across multiple devices to get an optimal image on the LEDs without visual interruptions.

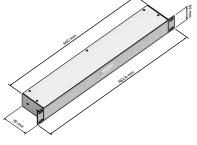
Invaluable Features

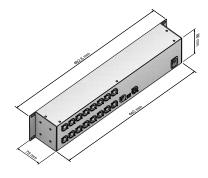
The device is ready within seconds after startup. HTP merging is automatically available for two Ethernet sources. Its firmware is upgradable for future enhancements. Access and change specific device settings using the built-in web configuration page.

MADRIX LUNA

The MADRIX® LUNA reliably distributes DMX512 data over long or short distances using Ethernet network or USB. Its sync mode makes sure that lighting effects look their best on the LEDs.







Power Supply	AC 100 V – 240 V, 50-60 Hz, 0.4 A max., IEC C14 inlet		
Power Consumption	< 1.5 W during normal operation		
USB Port	USB 2.0, type B plug		
DMX512 (оит)	4x / 8x / 16x 512 DMX channels output		
DMX512 (IN)	1x 512 DMX channels input		
DMX512 Ports (OUT)	5-pin, XLR, female, NEUTRIK		
DMX512 Port (IN)	5-pin, XLR, male, NEUTRIK		
Ethernet	1x RJ45, Auto MDI-X, NEUTRIK etherCON, 10/100 MBit/s (Compatible with 1 GBit/s)		
Size	19" x 1U (LUNA 4 / LUNA 8) 19" x 2U (LUNA 16)		
Dimensions (Body Only)	76 mm x 440 mm x 44 mm (L x W x H)		
Dimensions (Total)	76 mm x 482.6 mm x 44 mm (L x W x H)		
Dimensions (LUNA 16)	76 mm x 482.6 mm x 88 mm (L x W x H)		
Weight	1.3 kg (Luna 4) 1.4 kg (Luna 8) 2.0 kg (Luna 16)		
Operating Temp.	-10 °C to 60 °C		
Storage Temp.	-20 °C to 70 °C		
Relative Humidity	20 % to 80 %, non-condensing (Operating / Storage)		
Case	Metal enclosure		
IP Rating	IP20		
Certificates	CE, FCC, RoHS		





MADRIX STELLA

The 2-port network node with RDM support for solid-state projects.





Art-Net / Streaming ACN / USB

Art-Net or Streaming ACN data is directly converted to DMX512. Optimize and decentralize cabling to cover any distance to the device using Ethernet network. In addition, simply connect to MADRIX $^{\circ}$ 5 over USB.

2 DMX-IN/OUT

Directly connect DMX512 to the two 3-pin screw terminals to distribute 2 DMX universes per unit as input and/or output, eliminating the need for XLR connectors as a result. Simply use several units at the same time for larger projects.

Easy Configuration

MADRIX® STELLA offers powerful features. Managing the device is still quick and easy. Supply power over USB or 5 V to 24 V over a 2-pin screw terminal.

Invaluable Features

The device is ready within seconds after startup. HTP merging is automatically available for two Ethernet sources. Its firmware is upgradable. Access and change specific device settings using the built-in web configuration page.

RDM & Daisy-Chain Support

2 Ethernet ports allow for separate network connections as well as linearly daisy-chaining several devices together. On top, the device supports the Remote Device Management standard.

Designed For DIN Rails Or Walls

Its non-conductive enclosure and standardized design for 35 mm top-hat rails make mounting quick, easy, and safe. 2 extra brackets are provided for optional wall mounting. 9 indicators quickly show the device status with the option to turn them off.

3rd-Party Controllers

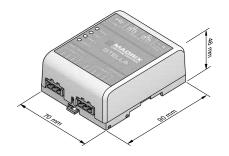
MADRIX® STELLA complies with official protocol specifications and can be used as a regular node with your other consoles, controllers, or software solutions.

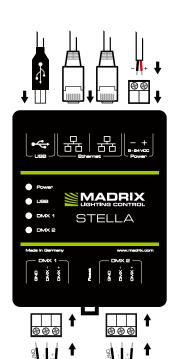
Sync Mode

MADRIX® 5 and MADRIX® hardware allow you to fully synchronize Art-Net data for all output ports and across multiple devices to get an optimal image on the LEDs without visual interruptions.

MADRIX STELLA

The MADRIX® STELLA is a dedicated control interface for DMX512 and Art-Net or Streaming ACN that is designed for high quality and practicability in permanent LED installations.





Supply Of Power	DC 5 V – 24 V; connection via 2-pin, pluggable screw terminal or via 5 V USB
Power Consumption	$< 1.5~\mathrm{W}$ (300 mA) during normal operation (500 mA max. fused)
USB Port	USB 2.0, type B plug
DMX512	2x 512 DMX channels, input and/or output
DMX512 Ports	2x ports (Via 2x 3-pin, pluggable screw terminals)
Ethernet	2x RJ45, Auto MDI-X, 10/100 MBit/s (Compatible with 1 GBit/s)
Dimensions	90 mm x 70 mm x 46 mm (L x W x H)
Weight	108 g 125 g incl. screw terminals and wall mounts
Operating Temp.	-10 °C to 70 °C
Storage Temp.	-20 °C to 85 °C
Relative Humidity	5 % to 80 %, non-condensing (Operating / Storage)
Case	Non-conductive, V-O flammability rating (UL94 test method), designed for 35 mm DIN-rails or wall mounting
IP Rating	IP20
Certificates	CE, FCC, RoHS



MADRIX NEBULA

The versatile LED pixel tape driver to directly control a wide range of digital LEDs.





SPI Converter & Direct Connection

Directly connect to a wide range of supported LEDs via two 4-pin screw terminals. A signal frequency of up to 24 MHz is available. Supply power over USB or 5 V to 24 V over a 2-pin screw terminal.

Art-Net / Streaming ACN / USB

Network data is directly converted to SPI without the need for an additional interface. Reliably distribute data from any compatible software or hardware controller. In addition, simply connect to MADRIX $^{\circ}$ 5 over USB.

Designed For DIN Rails Or Walls

Its non-conductive enclosure and standardized design for 35 mm top-hat rails make mounting quick, easy, and safe. 2 extra brackets are provided for optional wall mounting. 9 indicators quickly show the device status with the option to turn them off.

Quality Output Of 8 Universes

Each device drives up to 1,360 RGB pixels while ensuring responsive delivery of high-quality signals to each individual LED. You can choose the output protocol separately for each of the two ports.

Sync Mode & Daisy-Chain Support

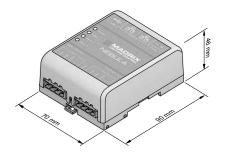
MADRIX® 5 and MADRIX® hardware allow you to fully synchronize Art-Net data for all ports and across devices to get an optimal image on the LEDs without visual interruptions. 2 Ethernet ports allow linearly daisy-chaining several devices together.

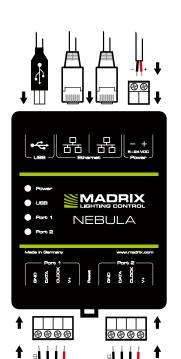
Invaluable Features

The device is ready within seconds after startup. HTP Merging is automatically available for two Ethernet sources. Its firmware is upgradable. Access and change specific device settings using the built-in web configuration page.

MADRIX NEBULA

The MADRIX® NEBULA directly connects to your LED pixels. This advanced SPI decoder receives control data over Ethernet network or USB and is built to provide excellent image quality.





Supply Of Power	DC 5 V - 24 V; over A) 2-pin, pluggable screw terminal (12 A max.), B) 5 V USB, C) Port 1 or 2 sourced from LEDs; 6 A max. load per port when supplying through to LEDs		
Power Consumption	< 1.5~W (300 mA) during normal operation (500 mA max. fused) USB 2.0, type B plug		
USB Port			
Data Output	8x 512 channels SPI TTL (Maximum output per port: 680 RGB LEDs / 512 RGBW LEDs / 2048 1-channel LEDs)		
Ports	2x ports (Via 2x 4-pin, pluggable screw terminals)		
Ethernet	2x RJ45, Auto MDI-X, 10/100 MBit/s (Compatible with 1 GBit/s)		
Supported LEDs As of March 2019. See www.madrix.com for the latest information.	APA101 / APA102 / APA104 / APA106 / GS8207 GW6201 / GW6205 / LPD1882S / LPD6803 / LPD8806 MBI6120 / P9883 / SJ1221 / SK6812 / SK6822 SM16703 / SM16716 / TLS3001 / TLS3008 TM1804 / TM1809 / TM1812 / TM1814 / TM1829 UCS1903 / UCS2903 / UCS512B3 UCS8904 / UCS98125 WS2801 / WS2803 WS2811 / WS2811S / WS2812 WS2812B / WS2813 / WS2815 / WS2818 WS2822S / WS2822S Addressing		
Dimensions	90 mm x 70 mm x 46 mm (L x W x H)		
Weight	110 g 132 g incl. screw terminals and wall mounts		
Operating Temp.	-10 °C to 70 °C		
Storage Temp.	-20 °C to 85 °C		
Relative Humidity	5 % to 80 %, non-condensing (Operating / Storage)		
Case	Non-conductive, V-O flammability rating (UL94 test method), designed for 35 mm DIN-rails or wall mounting		
IP Rating	IP20		
Certificates	CE, FCC, RoHS		

Adds a whole new level of interaction and control to your project.





Powerful A/D Converter

Easily convert any analog input signal ranging from 0 V - 12 V into an 8-bit or 16-bit digital DMX output signal. Sample incoming signals instantly and map all inputs individually to up to 8 or 16 DMX channels per device.

8 Versatile Inputs

Directly connect to a wide range of compatible sensors, potentiometers, switches, and triggers. Easily create interactive projects using sensors for light, temperature, PIR, and many more.

Direct Connection

2 main 6-pin ports are available with 4 individual pins each as well as GND and V+. Flexibly supply 5 V - 24 V power over the 2-pin screw terminal.

Designed For DIN Rails Or Walls

Its non-conductive enclosure and standardized design for 35 mm top-hat rails make mounting quick, easy, and safe. 2 extra brackets are provided for optional wall mounting. 8 indicators quickly show the device status with the option to turn them off.

Art-Net / Streaming ACN / USB

Send the output signal as Art-Net or Streaming ACN (E1.31) over long or short distances to any compatible software or hardware controller. In addition, simply connect to MADRIX® 5 over USB.

Versatile Output

Different input types allow data to be processed and parameterized differently for the output. Each input can be separately set as Analog-IN, Digital-IN, Counter, and other useful functions.

Daisy-Chain Support

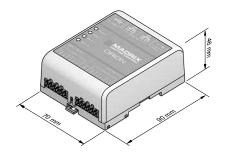
2 Ethernet ports allow for separate network connections as well as linearly daisy-chaining several devices together for better cable management.

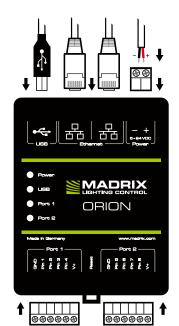
Invaluable Features

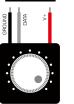
The device is ready within seconds after start-up. Its firmware is upgradable for future enhancements. Access and change specific device settings using the built-in web configuration page.



The MADRIX® ORION is specifically designed as a general-purpose input device for analog input and Ethernet-based output for remote control and interactivity.









=			
Supply Of Power	DC 5 V - 24 V; over A) 2-pin, pluggable screw terminal with 500 mA max. load per port when supplying through to the ports, B) 5 V USB, C) Port 1 or Port 2		
Power Consumption	< 1.5~W (300 mA) during normal operation (500 mA max. fused)		
USB Port	USB 2.0, type B plug		
Input Signals	0 V – 12 V, analog		
Ports	2x ports (Via 2x 6-pin pluggable screw terminals)		
Input Pins	2x 4 separate pins (8x in total)		
Ethernet	2x RJ45, Auto MDI-X, 10/100 MBit/s (Compatible with 1 GBit/s)		
Dimensions	90 mm x 70 mm x 46 mm (L x W x H)		
Weight	105 g 120 g incl. screw terminals and wall mounts		
Operating Temp.	-10 °C to 70 °C		
Storage Temp.	-20 °C to 85 °C		
Relative Humidity	5 % to 80 %, non-condensing (Operating / Storage)		
Case	Non-conductive, V-O flammability rating (UL94 test method), designed for 35 mm DIN-rails or wall mounting		
IP Rating	IP20		
Certificates	CE, FCC, RoHS		

MADRIX USB ONE

One of the smallest USB interfaces for DMX output or DMX input.





DMX-IN/OUT With 5-Pin NEUTRIK XLR Port

This device allows you to send or receive DMX data using 512 DMX channels. A male-to-male, 3-pin or 5-pin XLR Gender Changer is required for DMX-IN.

Hot Swapping & Plug and Play

Devices can be connected to and disconnected from the computer during use and without a reboot.

USB 2.0 Standard

The USB 2.0 standard is fully supported to allow for a higher maximum speed of 480 MBit/s.

Power Over USB

The interface is powered directly via the USB port and does not need an additional power supply.

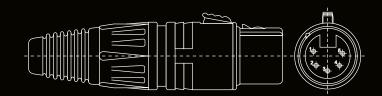
Remote Control

MADRIX® 5 can be controlled remotely using the implemented DMX-IN functions.

Frame Rate Stability

Up to 60 devices can be connected to a USB host controller without having any frame rate problems. (60 DMX512 interfaces amount to 30.720 DMX channels.)

Supply Of Power	DC 5 V, 500 mA, Power over USB
USB Port	USB 2.0, type A plug, 2 m cable
DMX512	512 DMX channels, input or output
DMX512 Port	5-pin, XLR, female, NEUTRIK
Weight	105 g
Operating Temp.	10 °C to 50 °C
Storage Temp.	-10 °C to 70 °C
IP Rating	IP20
Certificates	CE, FCC, RoHS



Simply add time code synchronization to your projects.



MADRIX® I/O

 $\mathsf{MADRIX}^{\$}$ I/O products are supplementary input and output devices. External equipment brings additional automation processes and interaction to any project using $\mathsf{MADRIX}^{\$}$ 5.

SMPTE Time Code

This input device allows you to effortlessly use SMPTE time code for time synchronization across your equipment and multiple devices.

Standard Connectors

Data is received via the 3-pin, female XLR connector. The device can simply be connected to any USB 2.0 port.

Example Of Use

Synchronize the automated playback of scenes and effects in MADRIX 5° by using the Cue List.



Supply Of Power	DC 5 V, 500 mA, Power over USB
Power Consumption	\sim 50 mA during normal operation
USB Port	USB 2.0, type A plug, Plug and Play, 2 m cable
Plug	3-pin, XLR, female, NEUTRIK
Weight	110 g
Operating Temp.	10 °C to 50 °C
Storage Temp.	-10 °C to 70 °C
Relative Humidity	5 % to 80 %, non-condensing
IP Rating	IP20
Certificates	CE, RoHS

MADRIX Software

DMX Universes (Example)

Render Resolution (Example)

RGB Voxels (Example)

DVI Voxels

Upgradable

Validity

MADRIX® 5 License	start	entry	basic	professional
DMX Channels	1,024	4,096	16,384	65,536
DMX Universes (Example)	2	8	32	128
RGB Voxels (Example)	341	1,365	5,461	21,845
DVI Voxels	4,096	16,384	262,144	1,048,576
Render Resolution (Example)	64 x 64	128 x 128	512 x 512	1,024 x 1,024
Upgradable	✓	~	✓	~
Validity	Lifetime	Lifetime	Lifetime	Lifetime
MADRIX® 5 License	ultimate	maximum	preprogrammer	
DMX Channels	262,144	1,048,576	Is a special license	

512

87,381

2,097,152

2,048 x 1,024

Lifetime

2.048

349,525

2,097,152

2,048 x 1,024


Lifetime

preparation. It provides no output

for MADRIX® 5, but removes major

limitations of the demo mode.

Lifetime



MADRIX Hardware

Output (Channels)

Input (Channels)

Ethernet

Art-Net

Streaming ACN **RDM Support** Stand-Alone Mounting

USB

4x 512 **DMX** 8x 512 **DMX** And 1x 512 DMX 1x 512 **DMX** 1x RJ45 100 MBit/s 100 MBit/s

LUNA 4

LUNA 8

And

1x RJ45

19" Rack

LUNA 16

16x 512 **DMX** And 1x 512 DMX 1x RJ45 100 MBit/s

1x Or 2x 512 DMX And / Or 1x Or 2x 512 **DMX** 2x RJ45 100 MBit/s

STELLA

NEBULA



DIN-Rail Or Wall

8x 512 SPI

2x RJ45 100 MBit/s

DIN-Rail Or Wall

AURA 2

AURA 8

AURA 32

ORION



USB ONE

USB SMPTE

1x Analog Input

Output (Channels)

Input (Channels)

Ethernet

USB

Art-Net

Streaming ACN

RDM Support

Stand-Alone

Mounting

8x 512 2x 512 32x 512 And And And 8x 512 8x 512 8x 512 2x RJ45 2x RJ45 2x RJ45 1 GBit/s 1 GBit/s 1 GBit/s

DIN-Rail Or Wall

8x / 16x

8x Analog Inputs

2x RJ45 100 MBit/s

DIN-Rail Or Wall

1x 512 **DMX** Ωr 1x 512 **DMX**

This input device allows you to effortlessly use SMPTE time code for time synchronization across multiple devices. Example of use: Cue List

MADRIX Overview

Product	Order Number	Product	Order Number
MADRIX® KEY		MADRIX® 5 Software Updates	
MADRIX® KEY	IA-SW-005007	MADRIX® 5 Software Update start	IA-SW-005029
		MADRIX® 5 Software Update entry	IA-SW-005030
MADRIX® 5 Licenses		MADRIX® 5 Software Update basic	IA-SW-005031
MADRIX® 5 preprogrammer	IA-SW-005036	MADRIX® 5 Software Update professional	IA-SW-005032
MADRIX® 5 start	IA-SW-005008	MADRIX® 5 Software Update ultimate	IA-SW-005033
MADRIX® 5 entry	IA-SW-005009		
MADRIX® 5 basic	IA-SW-005010		
MADRIX® 5 professional	IA-SW-005011		
MADRIX® 5 ultimate	IA-SW-005012		
MADRIX® 5 maximum	IA-SW-005013		
MADRIX® 5 License Upgrades		MADRIX® RADAR fusion Licenses	
MADRIX® 5 start > entry	IA-SW-005014	MADRIX® RADAR fusion small	IA-SW-005051
MADRIX® 5 start > basic	IA-SW-005015	MADRIX® RADAR fusion medium	IA-SW-005052
$MADRIX^{8}$ 5 start > professional	IA-SW-005016	MADRIX® RADAR fusion large	IA-SW-005053
$MADRIX^{8}$ 5 start > ultimate	IA-SW-005017		
$MADRIX^{8}$ 5 start > maximum	IA-SW-005018	MADRIX® RADAR fusion License Upgrades	
MADRIX® 5 entry > basic	IA-SW-005019	MADRIX® RADAR fusion small > fusion medium	IA-SW-005054
$MADRIX^{8}$ 5 entry > professional	IA-SW-005020	MADRIX® RADAR fusion small > fusion large	IA-SW-005055
$MADRIX^{8}$ 5 entry > ultimate	IA-SW-005021	MADRIX® RADAR fusion medium > fusion large	IA-SW-005056
MADRIX® 5 entry > maximum	IA-SW-005022		
MADRIX® 5 basic > professional	IA-SW-005023	MADRIX® RADAR big data Yearly Licenses	
MADRIX® 5 basic > ultimate	IA-SW-005024	MADRIX® RADAR big data	IA-SW-005050
MADRIX® 5 basic > maximum	IA-SW-005025		
MADRIX® 5 professional > ultimate	IA-SW-005026		
MADRIX® 5 professional > maximum	IA-SW-005027		
MADRIX® 5 ultimate > maximum	IA-SW-005028		



Product	Order Number	Product	Order Number
MADRIX® Network Nodes		Accessories	
MADRIX® AURA 2	IA-HW-001029	XLR Gender Changer	IA-HW-001002
MADRIX® AURA 8	IA-HW-001025	XLR Adapter Silver	IA-HW-001006
MADRIX® AURA 32	IA-HW-001026	XLR Adapter Black (Premium Quality)	IA-HW-001020
MADRIX® LUNA 4	IA-HW-001014	STELLA Accessory Replacement Set	IA-HW-001024
MADRIX® LUNA 8	IA-HW-001008	NEBULA Accessory Replacement Set	IA-HW-001023
MADRIX® LUNA 16	IA-HW-001015	ORION Accessory Replacement Set	IA-HW-001022
MADRIX® STELLA	IA-HW-001019	DIN-Rail Power Supply 12 V	IA-HW-001027
MADRIX® NEBULA	IA-HW-001018	Plug-In Power Supply 3 V – 12 V	IA-HW-001028
MADRIX® I/O			
MADRIX® ORION	IA-HW-001021		
MADRIX® USB ONE	IA-HW-001001		
MADRIX® USB SMPTE	IA-HW-001016		

- For prices and more information, please contact your local dealer.
- Online activation initially required one time for any software license, license upgrade, or update.
- Only one MADRIX® 5 License is possible per MADRIX® KEY.
- MADRIX® 5 License Upgrades and MADRIX® RADAR fusion License Upgrades to higher licenses are possible several times per MADRIX® KEY.
- The MADRIX® 5 Software Update is free of charge if you have bought MADRIX® 3 Software on April 01, 2017 or any later date.
- It is possible to have a MADRIX® RADAR fusion license and a MADRIX® RADAR big data license on a single MADRIX® KEY.



© 2001 – 2020 inoage GmbH MADRIX® is a registered trademark

inoage GmbH Wiener Straße 56 01219 Dresden Germany

Web www.madrix.com E-mail info@madrix.com Phone +49 351 862 6869 0



www.facebook.com/MADRIX.DE



www.twitter.com/MADRIX



 $www.instagram.com/MADRIX_Team$



www.youtube.com/MADRIX_Team

