

#### General

Product Type	Constant Voltage Driver
Length (mm)	175
Width (mm)	44
Height (mm)	30
Housing Color	White
Housing Material	Plastic
Mounting	Surface mounted
Weight (g)	135
Wire Type	2.5mm2
Housing Color Housing Material Mounting Weight (g)	White Plastic Surface mounted 135

## **Electronics**

Input Domain	DC
Input Voltage	12 ~ 24V DC
Output Voltage	12 ~ 24 V DC
Output Current (mA) max/output	12000
Output Current Max. (A)	12
Output Power (W)	144W @ 12V, 288W @ 24V
Power Supply	N/A

# Lighting

Color Range	Single Color	

## Control

Output Signal	PWM-CV
Control	DALI
Dimming Range	0~100%
Dimming Curve	Logaritmic
Number of Channels	1

# **Protection**

Reverse Polarity	Yes
LED Output Short	Yes
Overload	Yes
Restart after Protection	Yes

### Environmental

Operating Temperature	-30 ~ +55 °C
Ingress Protection	IP20

CE FC IP20 5 year warranty

# Disclaimer

Due to the technical evolution and improvement of our products, the data provided in this document may be updated on a regular basis, and as such, confirmation of this information is strongly recommended prior to the order process. OneEightyOne is not responsible for any discrepancies in this document following changes in our products. We reserve the right to make technical changes to our products and to change information, at its sole discretion, without notice.



oneeighty one.com





# DALI LED Dimming Driver

• Dimming interface: DALI.

PWM digital dimming, standard DALI logarithmic dimming curve.

Dimming range: 0~100%, LED start at 0.1% possible.

Max. current output: 12A.

0-10V output, DALI system compatible with 0-10V.

Short circuit / Over load protection.

Full protective plastic housing.

DALI bus standard: IEC62386.

Suitable for indoor environments.

0~144...288W 0~12A 12~24Vdc













#### **Main Characteristics**

Dimming Interface: DALI (IEC62386) Input Voltage: 12~24Vdc Output Voltage: 12~24Vdc

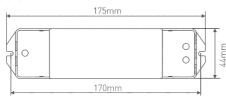
Output: 12A×1CH+0-10Vx1CH

Max. Output Power: 0-144W...288W Dimming Range: 0~100% Working Temperature: -30℃~55℃

Product Size: L175×W44×H30(mm) Package Size: L178×W48×H33(mm)

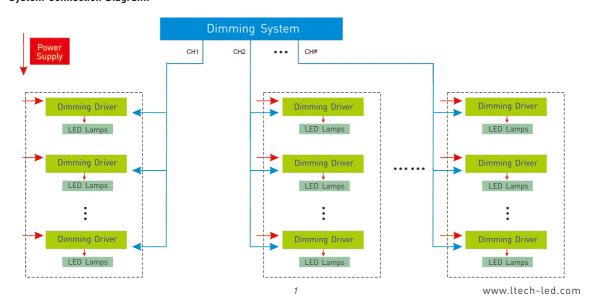
Weight(G.W.): 135g

#### **Dimensions**






## **System Connection Diagram:**



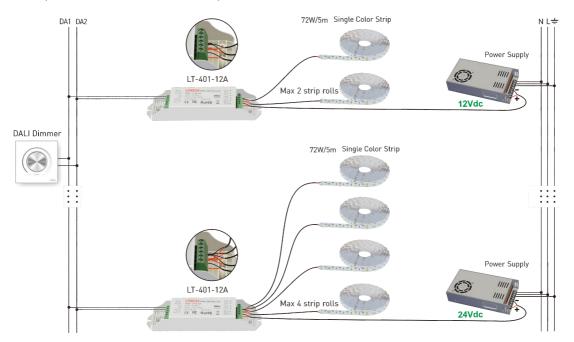
# Connections







12V lamp connected, loads 0~144W(12V). 24V lamp connected, loads 0~288W(24V).



Providing DALI to 0-10V connect port, which is compatible to control 0-10V products in DALI control system, diagram example as below:

