

General

Product Type	Wireless
Length (mm)	145
Width (mm)	40
Height (mm)	12
Housing Color	White
Housing Material	Plastic
Weight (g)	85

Electronics

Power Supply N/A

Lighting

Color Range Single Color

Control

Output Signal	2.4 GHz
Control	Radio Frequency
Remote Distance	25m
Zones	4

Environmental

Ingress Protection	IP20
Battery	1x CR2032

CE IP20 5 year warranty

Disclaimer

Due to the technical evolution and improvement of our products, the data provided in this document may be updated on a regular basis, and as such, confirmation of this information is strongly recommended prior to the order process. OneEightyOne is not responsible for any discrepancies in this document following changes in our products. We reserve the right to make technical changes to our products and to change information, at its sole discretion, without notice.

181

oneeighty one.com





2.4G LED Dimming Controller

FC (







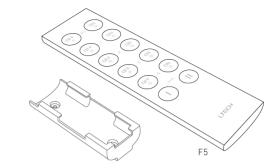
Main Characteristics

F5 RF Dimming Remote Control

Remote Option: Dimming, 4 zones control
Working Voltage: 3Vdc (Battery CR2032)

Wireless Frequency: 2.4GHz
Visual Distance: 20m
Working Temperature: -30°C~55°C
Package Size: L150×W46×H18[mm]

Weight(G.W.): 80g



F4-3A CV Receiver

Input Voltage: 5~24Vdc

Max Current Load: 3A × 4CH Max. 12A

Max Output Power: 60W/144W/288W[5V/12V/24V]

5~24Vdc

150a

5A × 4CH Max. 20A

L178×W48×H33(mm)

100W/240W/480W(5V/12V/24V)

Working Temperature: -30°C~55°C

Working Temperature: -30°C~55°C

Note: Receiver is sold separately.

Package Size: L127×W35×H24(mm)

Weight(G.W.): 60g

F4-5A CV Receiver

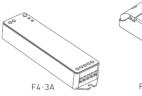
Input Voltage:

Package Size:

Weight(G.W.):

Max Current Load:

Max Output Power:





F4-CC CC Receiver

Input Voltage: 12~48Vdc Output Voltage: 3~46Vdc


Output Current: CC 350/700/1050mA×4CH
Output Power: 1.05W~48.3W×4CH Max 193.2W

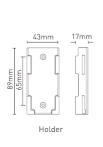
Working Temperature: -30°C~55°C

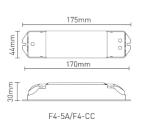
Package Size: L178×W48×H33(mm)

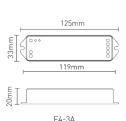
Weight(G.W.): 165q

Dimensions







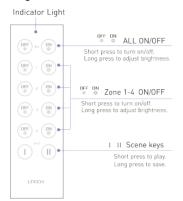


www.ltechonline.com






Operating Instruction for Remote:



Match/Clear code between remotes



Press the bottom two keys of B simultaneously (about 6 seconds) until the indicator light keeps on, deactivated matching successfully.

Match/Clear code between remote and receiver

A B

Match code:

Method 1 : Step 1. Power on the receiver, and complete step 2 in 10 seconds. Step 2. Long press the matching zone key "ON", "OFF"

on the remote simultaneously, the lamps flicker several times, the buzzer beep once, match successfully.



Clear code:

Method 1:

Power on and off the receiver continuously for 5 times, If the buzzer long beep and lamps flicker twice, deactivate the matching successfully.



Method 2:


Long press "ID learning button" on receiver for 5 seconds, If the lamps flicker twice, deactivate the matching successfully.



Wiring Diagram:









150W LED Mining Light